# Chapter 7

# **Requirements Engineering**

- Problems with requirements practices
- Requirements engineering tasks
- Inception
- Elicitation
- Elaboration
- Negotiation
- Specification
- Validation
- Requirements management

# The Problems with our Requirements Practices

- We have trouble understanding the requirements that we do acquire from the customer
- We often record requirements in a disorganized manner
- We spend far too <u>little</u> time verifying what we do record
- We allow change to control us, rather than establishing mechanisms to control change
- Most importantly, we fail to establish a solid foundation for the system or software that the user wants built

(more on next slide)

# The Problems with our Requirements Practices (continued)

- Many software developers argue that
  - Building software is so compelling that we want to jump right in (before having a clear understanding of what is needed)
  - Things will become clear as we build the software
  - Project stakeholders will be able to better understand what they need only after examining early iterations of the software
  - Things change so rapidly that requirements engineering is a waste of time
  - The bottom line is producing a working program and that all else is secondary
- All of these arguments contain some truth, especially for small projects that take less than one month to complete
- However, as software grows in size and complexity, these arguments begin to break down and can lead to a failed software project

# A Solution: Requirements Engineering

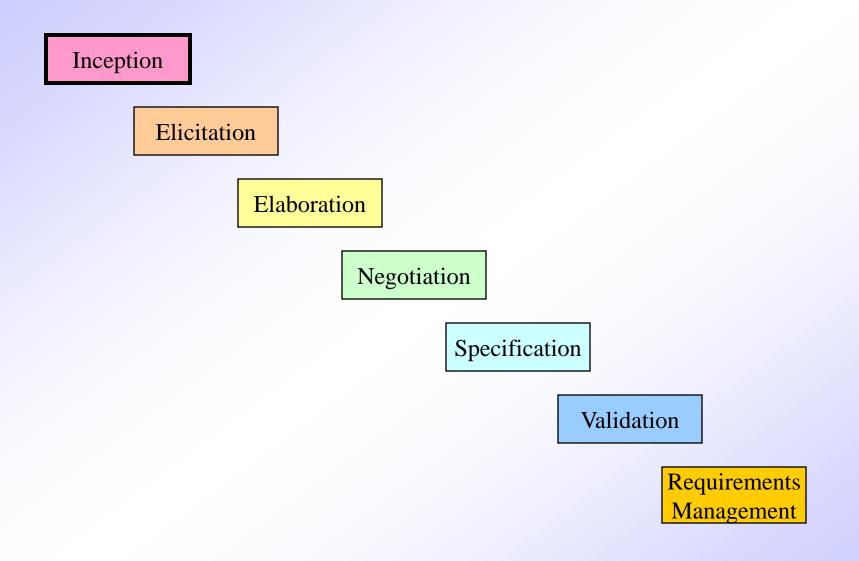
- Begins during the communication activity and continues into the modeling activity
- Builds a bridge from the system requirements into software design and construction
- Allows the requirements engineer to examine
  - the context of the software work to be performed
  - the specific needs that design and construction must address
  - the priorities that guide the order in which work is to be completed
  - the information, function, and behavior that will have a profound impact on the resultant design

# **Requirements Engineering Tasks**

- Seven distinct tasks
  - Inception
  - Elicitation
  - Elaboration
  - Negotiation
  - Specification
  - Validation
  - Requirements Management
- Some of these tasks may occur in parallel and all are adapted to the needs of the project
- All strive to define what the customer wants
- All serve to establish a solid foundation for the design and construction of the software

# Example Project: Campus Information Access Kiosk

- Both podium-high and desk-high terminals located throughout the campus in all classroom buildings, admin buildings, labs, and dormitories
- Hand/Palm-login and logout (seamlessly)
- Voice input
- Optional audio/visual or just visual output
- Immediate access to all campus information plus
  - E-mail
  - Cell phone voice messaging



#### **Inception** Task

- During inception, the requirements engineer asks a set of questions to establish...
  - A basic understanding of the problem
  - The people who want a solution
  - The nature of the solution that is desired
  - The effectiveness of preliminary communication and collaboration between the customer and the developer
- Through these questions, the requirements engineer needs to...
  - Identify the stakeholders
  - Recognize multiple viewpoints
  - Work toward collaboration
  - Break the ice and initiate the communication

#### The First Set of Questions

These questions focus on the customer, other stakeholders, the overall goals, and the benefits

- Who is behind the request for this work?
- Who will use the solution?
- What will be the economic benefit of a successful solution?
- Is there another source for the solution that you need?

#### The Next Set of Questions

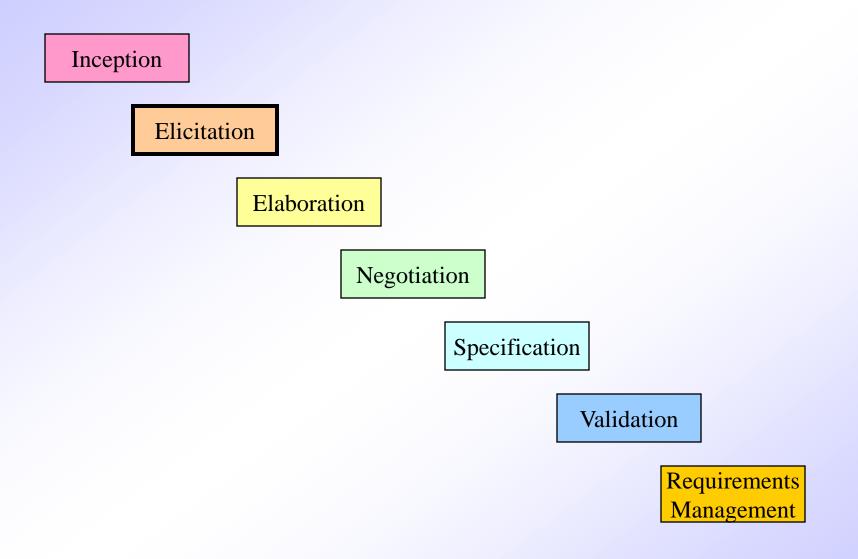
These questions enable the requirements engineer to gain a better understanding of the problem and allow the customer to voice his or her perceptions about a solution

- How would you characterize "good" output that would be generated by a successful solution?
- What problem(s) will this solution address?
- Can you show me (or describe) the business environment in which the solution will be used?
- Will special performance issues or constraints affect the way the solution is approached?

#### The Final Set of Questions

These questions focus on the effectiveness of the communication activity itself

- Are you the right person to answer these questions? Are your answers "official"?
- Are my questions relevant to the problem that you have?
- Am I asking too many questions?
- Can anyone else provide additional information?
- Should I be asking you anything else?



#### **Elicitation** Task

- Eliciting requirements is difficult because of
  - <u>Problems of scope</u> in identifying the boundaries of the system or specifying too much technical detail rather than overall system objectives
  - Problems of understanding what is wanted, what the problem domain is, and what the computing environment can handle (Information that is believed to be "obvious" is often omitted)
  - <u>Problems of volatility</u> because the requirements change over time
- Elicitation may be accomplished through two activities
  - Collaborative requirements gathering
  - Quality function deployment

# Basic Guidelines of Collaborative Requirements Gathering

- Meetings are conducted and attended by both software engineers, customers, and other interested stakeholders
- Rules for preparation and participation are established
- An agenda is suggested that is formal enough to cover all important points but informal enough to encourage the free flow of ideas
- A "facilitator" (customer, developer, or outsider) controls the meeting
- A "definition mechanism" is used such as work sheets, flip charts, wall stickers, electronic bulletin board, chat room, or some other virtual forum
- The goal is to identify the problem, propose elements of the solution, negotiate different approaches, and specify a preliminary set of solution requirements

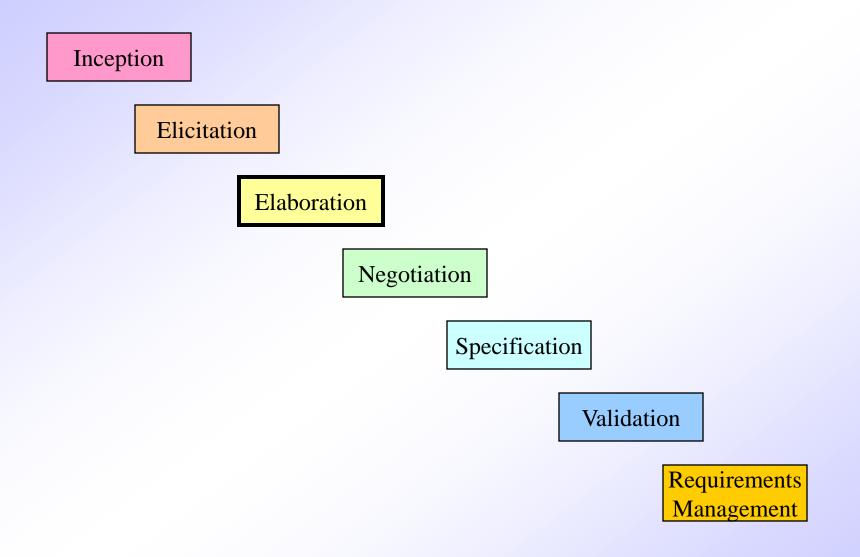
# **Quality Function Deployment**

- This is a technique that translates the needs of the customer into technical requirements for software
- It emphasizes an understanding of what is valuable to the customer and then deploys these values throughout the engineering process through functions, information, and tasks
- It identifies three types of requirements
  - <u>Normal requirements</u>: These requirements are the objectives and goals stated for a product or system during meetings with the customer
  - <u>Expected requirements</u>: These requirements are implicit to the product or system and may be so fundamental that the customer does not explicitly state them
  - <u>Exciting requirements</u>: These requirements are for features that go beyond the customer's expectations and prove to be very satisfying when present

#### **Elicitation Work Products**

The work products will vary depending on the system, but should include one or more of the following items

- A statement of need and feasibility
- A bounded statement of scope for the system or product
- A list of customers, users, and other stakeholders who participated in requirements elicitation
- A description of the system's technical environment
- A list of requirements (organized by function) and the domain constraints that apply to each
- A set of preliminary <u>usage scenarios</u> (in the form of use cases) that provide insight into the use of the system or product under different operating conditions
- Any prototypes developed to better define requirements



#### **Elaboration** Task

- During elaboration, the software engineer takes the information obtained during inception and elicitation and begins to expand and refine it
- Elaboration focuses on developing a refined technical model of software functions, features, and constraints
- It is an analysis modeling task
  - Use cases are developed
  - Domain classes are identified along with their attributes and relationships
  - State machine diagrams are used to capture the life on an object
- The end result is an analysis model that defines the functional, informational, and behavioral domains of the problem

# Developing Use Cases

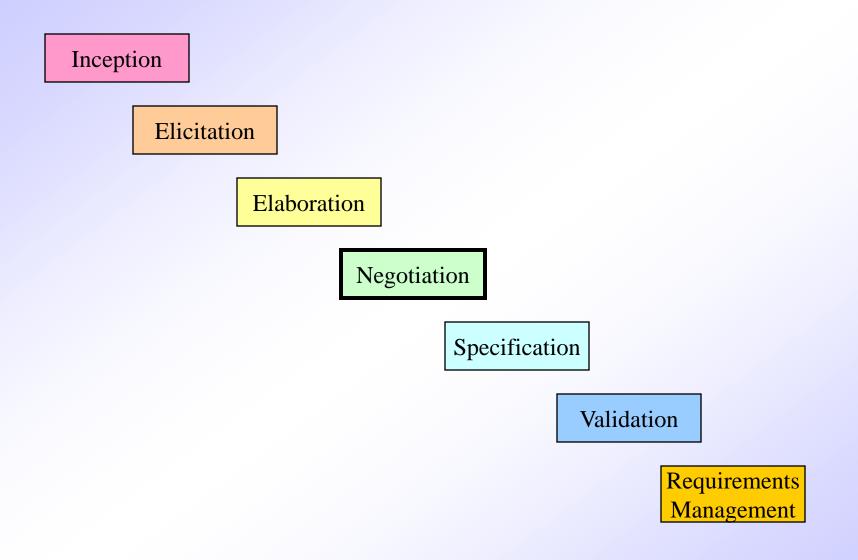
- Step One Define the set of actors that will be involved in the story
  - Actors are people, devices, or other systems that use the system or product within the context of the function and behavior that is to be described
  - Actors are anything that communicate with the system or product and that are external to the system itself
- Step Two Develop use cases, where each one answers a set of questions

#### Questions Commonly Answered by a Use Case

- Who is the primary actor(s), the secondary actor(s)?
- What are the actor's goals?
- What preconditions should exist before the scenario begins?
- What main tasks or functions are performed by the actor?
- What exceptions might be considered as the scenario is described?
- What variations in the actor's interaction are possible?
- What system information will the actor acquire, produce, or change?
- Will the actor have to inform the system about changes in the external environment?
- What information does the actor desire from the system?
- Does the actor wish to be informed about unexpected changes?

#### Elements of the Analysis Model

- Scenario-based elements
  - Describe the system from the user's point of view using scenarios that are depicted in use cases and activity diagrams
- Class-based elements
  - Identify the domain classes for the objects manipulated by the actors, the attributes of these classes, and how they interact with one another; they utilize class diagrams to do this
- Behavioral elements
  - Use state diagrams to represent the state of the system, the events that cause the system to change state, and the actions that are taken as a result of a particular event; can also be applied to each class in the system
- Flow-oriented elements
  - Use data flow diagrams to show the input data that comes into a system, what functions are applied to that data to do transformations, and what resulting output data are produced

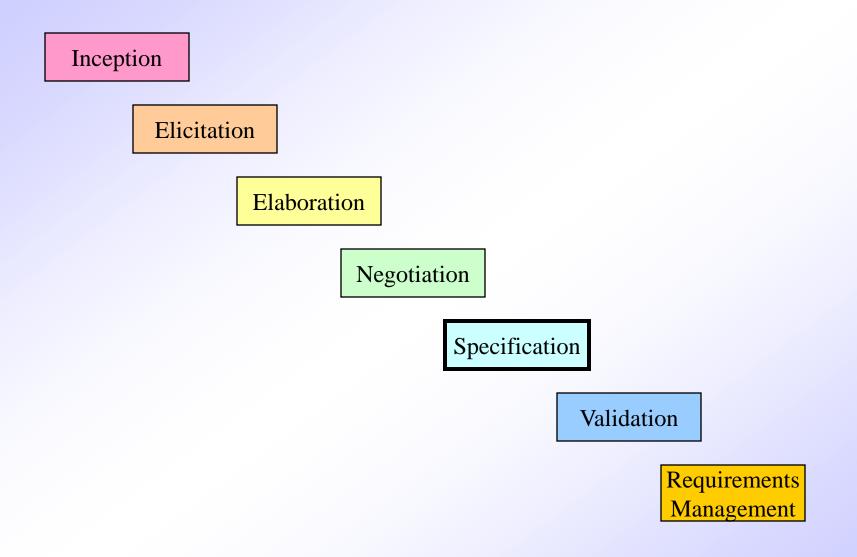


### **Negotiation** Task

- During negotiation, the software engineer reconciles the conflicts between what the customer wants and what can be achieved given limited business resources
- Requirements are ranked (i.e., prioritized) by the customers, users, and other stakeholders
- Risks associated with each requirement are identified and analyzed
- Rough guesses of development effort are made and used to assess the impact of each requirement on project cost and delivery time
- Using an iterative approach, requirements are eliminated, combined and/or modified so that each party achieves some measure of satisfaction

#### The Art of Negotiation

- Recognize that it is not competition
- Map out a strategy
- Listen actively
- Focus on the other party's interests
- Don't let it get personal
- Be creative
- Be ready to commit



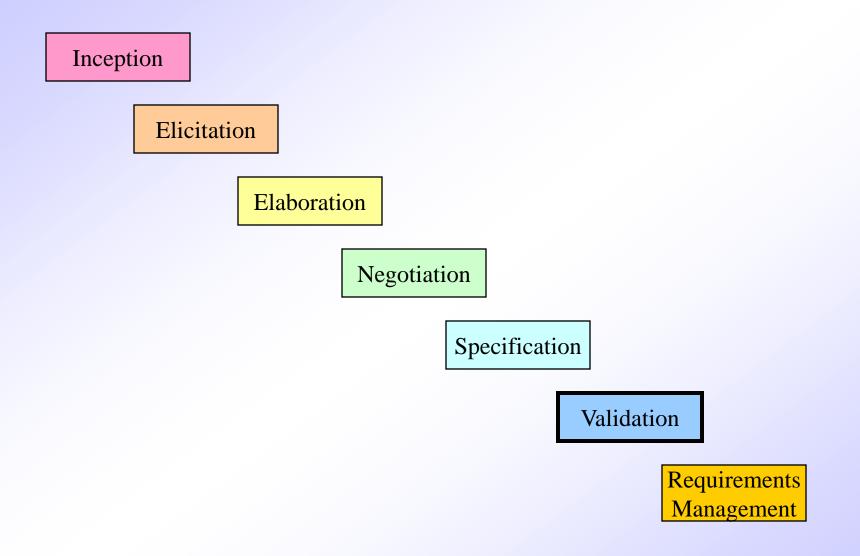
# **Specification** Task

- A specification is the final work product produced by the requirements engineer
- It is normally in the form of a software requirements specification
- It serves as the foundation for subsequent software engineering activities
- It describes the function and performance of a computer-based system and the constraints that will govern its development
- It formalizes the <u>informational</u>, <u>functional</u>, and <u>behavioral</u> requirements of the proposed software in both a graphical and textual format

#### Typical Contents of a Software Requirements Specification

#### • Requirements

- Required states and modes
- Software requirements grouped by capabilities (i.e., functions, objects)
- Software external interface requirements
- Software internal interface requirements
- Software internal data requirements
- Other software requirements (safety, security, privacy, environment, hardware, software, communications, quality, personnel, training, logistics, etc.)
- Design and implementation constraints
- Qualification provisions to ensure each requirement has been met
  - Demonstration, test, analysis, inspection, etc.
- Requirements traceability
  - Trace back to the system or subsystem where each requirement applies



#### Validation Task

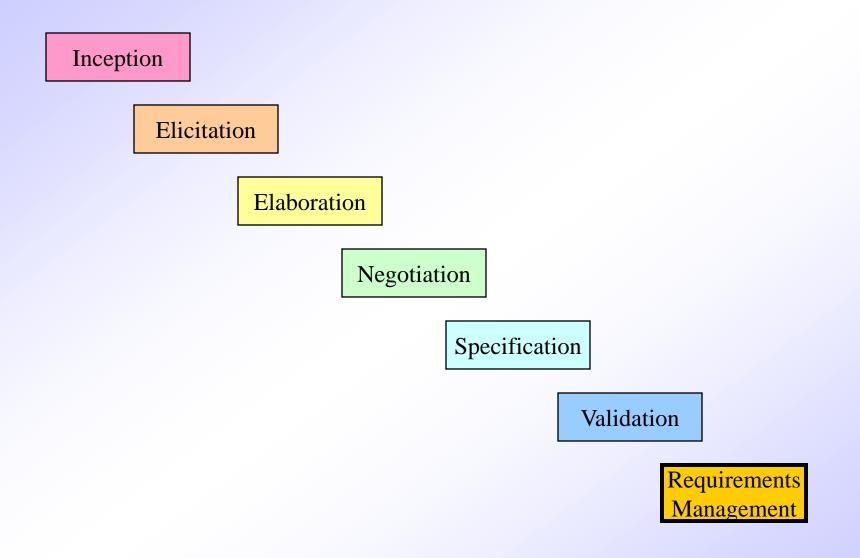
- During validation, the work products produced as a result of requirements engineering are assessed for quality
- The specification is examined to ensure that
  - all software requirements have been stated unambiguously
  - inconsistencies, omissions, and errors have been detected and corrected
  - the work products conform to the standards established for the process, the project, and the product
- The formal technical review serves as the primary requirements validation mechanism
  - Members include software engineers, customers, users, and other stakeholders

# Questions to ask when Validating Requirements

- Is each requirement consistent with the overall objective for the system/product?
- Have all requirements been specified at the proper level of abstraction? That is, do some requirements provide a level of technical detail that is inappropriate at this stage?
- Is the requirement really necessary or does it represent an add-on feature that may not be essential to the objective of the system?
- Is each requirement bounded and unambiguous?
- Does each requirement have attribution? That is, is a source (generally, a specific individual) noted for each requirement?

# Questions to ask when Validating Requirements (continued)

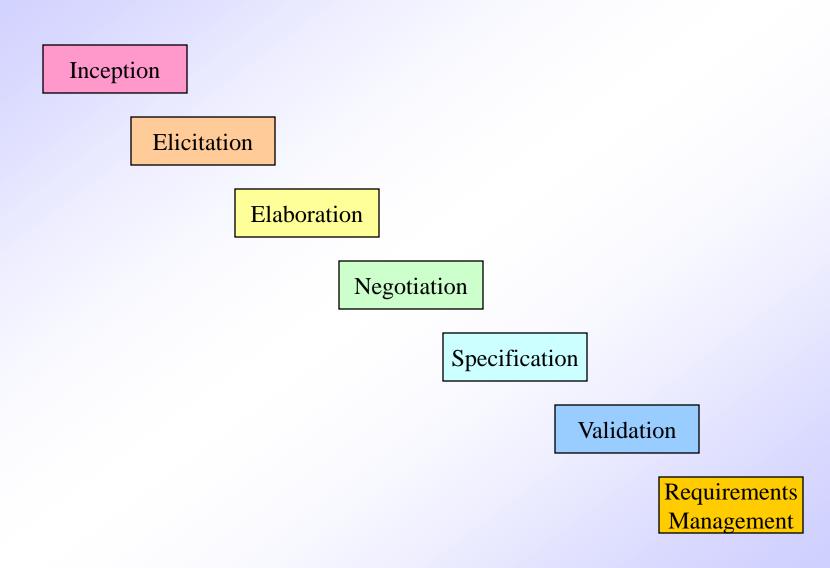
- Do any requirements conflict with other requirements?
- Is each requirement achievable in the technical environment that will house the system or product?
- Is each requirement testable, once implemented?
  - Approaches: Demonstration, actual test, analysis, or inspection
- Does the requirements model properly reflect the information, function, and behavior of the system to be built?
- Has the requirements model been "partitioned" in a way that exposes progressively more detailed information about the system?



#### Requirements Management Task

- During requirements management, the project team performs a set of activities to identify, control, and track requirements and changes to the requirements at any time as the project proceeds
- Each requirement is assigned a unique identifier
- The requirements are then placed into one or more traceability tables
- These tables may be stored in a database that relate features, sources, dependencies, subsystems, and interfaces to the requirements
- A requirements traceability table is also placed at the end of the software requirements specification

#### Summary



 $\odot$